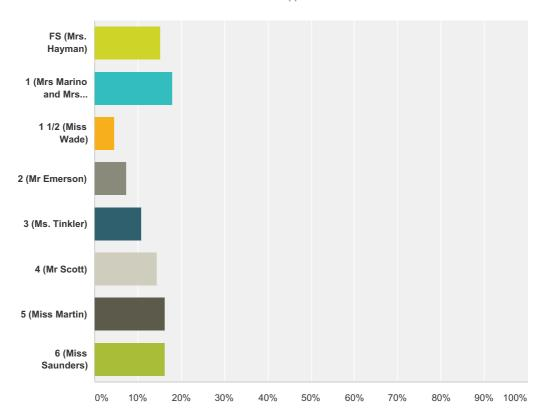
#### Q1 Which class is your child in?

Answered: 111 Skipped: 0



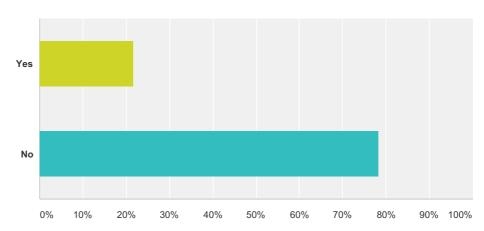
| Answer Choices                  | Responses |    |
|---------------------------------|-----------|----|
| FS (Mrs. Hayman)                | 15.32%    | 17 |
| 1 (Mrs Marino and Mrs Hewitson) | 18.02%    | 20 |
| 1 1/2 (Miss Wade)               | 4.50%     | 5  |
| 2 (Mr Emerson)                  | 7.21%     | 8  |
| 3 (Ms. Tinkler)                 | 10.81%    | 12 |
| 4 (Mr Scott)                    | 14.41%    | 16 |
| 5 (Miss Martin)                 | 16.22%    | 18 |
| 6 (Miss Saunders)               | 16.22%    | 18 |
| Total Respondents: 111          |           |    |

Q2 What is your child's name?NB:
Anonymous if you prefer, but anonymous surveys will not be entered into the prize draw!If you have more than 1 child at this school, it would be really useful to complete a questionnaire for each child as some of your answers may differ for different children.

Answered: 95 Skipped: 16

# Q3 Is your child new to the school (since September 2015)?

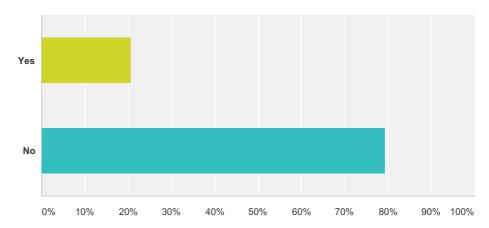




| Answer Choices | Responses |     |
|----------------|-----------|-----|
| Yes            | 21.62%    | 24  |
| No             | 78.38%    | 87  |
| Total          |           | 111 |

# Q4 Is your child a member of a Service family?(i.e. mum or dad are in the army, RAF or Navy)

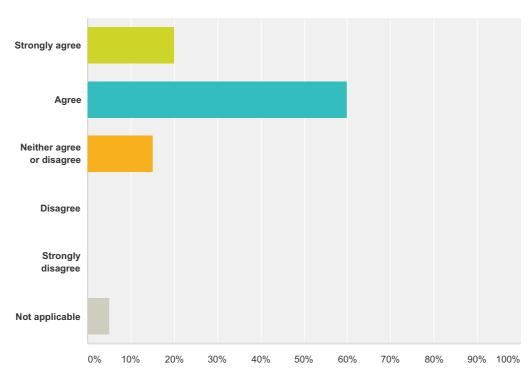




| Answer Choices | Responses        |
|----------------|------------------|
| Yes            | <b>20.72%</b> 23 |
| No             | <b>79.28%</b> 88 |
| Total          | 111              |

# Q5 The staff are sensitive and supportive to my child at times of extended periods of parental absence.

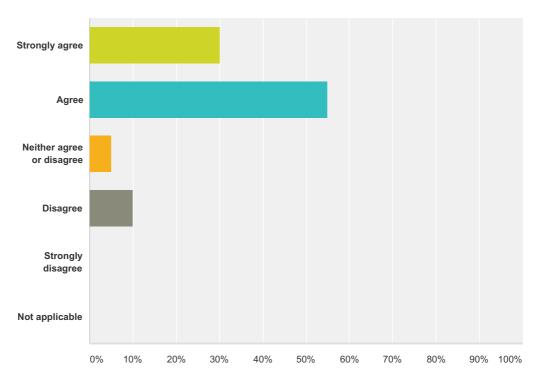




| Answer Choices            | Responses        |
|---------------------------|------------------|
| Strongly agree            | 20.00% 4         |
| Agree                     | <b>60.00%</b> 12 |
| Neither agree or disagree | <b>15.00%</b> 3  |
| Disagree                  | 0.00%            |
| Strongly disagree         | 0.00%            |
| Not applicable            | <b>5.00%</b> 1   |
| Total                     | 20               |

# Q6 I am aware of the HMS Heroes group operating within school and understand its purpose.

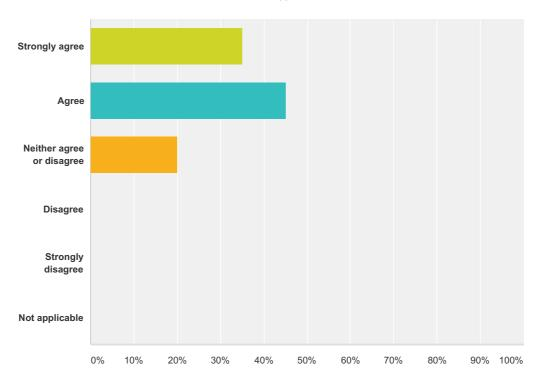
Answered: 20 Skipped: 91



| Answer Choices            | Responses        |
|---------------------------|------------------|
| Strongly agree            | <b>30.00%</b> 6  |
| Agree                     | <b>55.00%</b> 11 |
| Neither agree or disagree | <b>5.00%</b> 1   |
| Disagree                  | 10.00%           |
| Strongly disagree         | <b>0.00%</b>     |
| Not applicable            | 0.00%            |
| Total                     | 20               |

# Q7 I believe being a part of HMS Heroes is beneficial to my child and is having a positive impact.

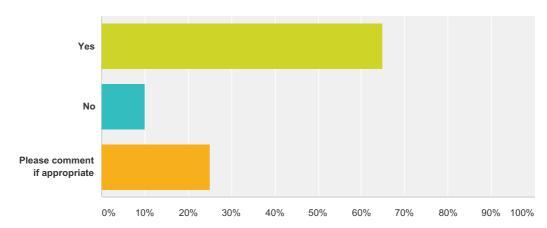
Answered: 20 Skipped: 91



| Answer Choices            | Responses       |
|---------------------------|-----------------|
| Strongly agree            | <b>35.00%</b> 7 |
| Agree                     | <b>45.00%</b> 9 |
| Neither agree or disagree | 20.00% 4        |
| Disagree                  | 0.00%           |
| Strongly disagree         | 0.00%           |
| Not applicable            | 0.00%           |
| Total                     | 20              |

# Q8 Do you envisage your child completing their primary school education at this school?





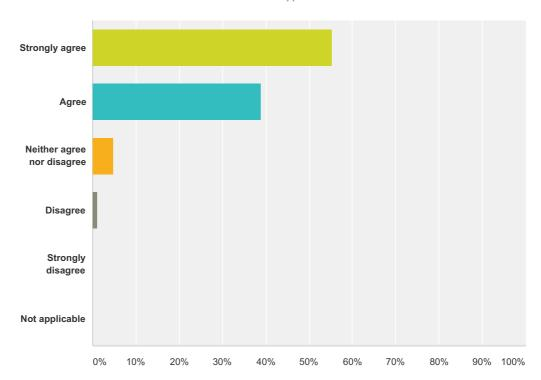
| Answer Choices                | Responses |    |
|-------------------------------|-----------|----|
| Yes                           | 65.00%    | 13 |
| No                            | 10.00%    | 2  |
| Please comment if appropriate | 25.00%    | 5  |
| Total                         |           | 20 |

# Q9 Please give your reasons for choosing Brompton on Swale CE Primary School for your service child.

Answered: 20 Skipped: 91

#### Q10 My child enjoys school.

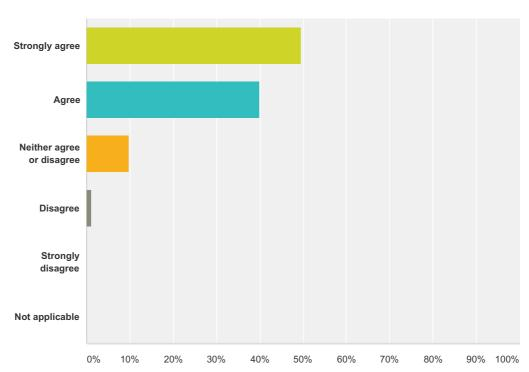
Answered: 103 Skipped: 8



| Answer Choices             | Responses |     |
|----------------------------|-----------|-----|
| Strongly agree             | 55.34%    | 57  |
| Agree                      | 38.83%    | 40  |
| Neither agree nor disagree | 4.85%     | 5   |
| Disagree                   | 0.97%     | 1   |
| Strongly disagree          | 0.00%     | 0   |
| Not applicable             | 0.00%     | 0   |
| Total                      |           | 103 |

### Q11 My child is making good progress at this school.

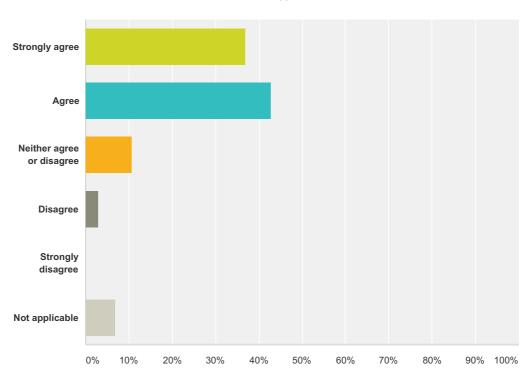




| Answer Choices            | Responses        |
|---------------------------|------------------|
| Strongly agree            | <b>49.51%</b> 51 |
| Agree                     | <b>39.81%</b> 41 |
| Neither agree or disagree | <b>9.71%</b> 10  |
| Disagree                  | 0.97%            |
| Strongly disagree         | 0.00%            |
| Not applicable            | 0.00%            |
| Total                     | 103              |

## Q12 The school deals effectively with unacceptable behaviour.

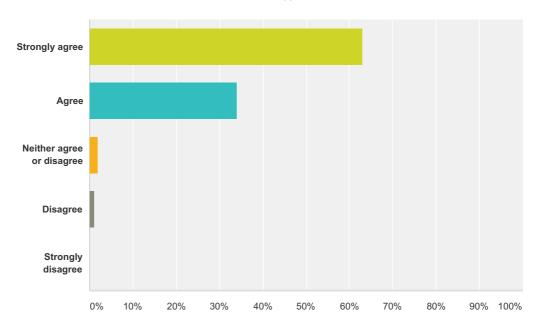




| Answer Choices            | Responses        |
|---------------------------|------------------|
| Strongly agree            | <b>36.89%</b> 38 |
| Agree                     | <b>42.72%</b> 44 |
| Neither agree or disagree | <b>10.68%</b> 11 |
| Disagree                  | <b>2.91%</b> 3   |
| Strongly disagree         | 0.00%            |
| Not applicable            | <b>6.80%</b> 7   |
| Total                     | 103              |

#### Q13 The school keeps my child safe.

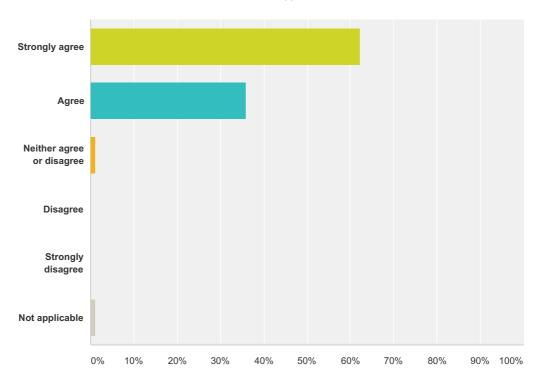




| nswer Choices             | Responses |     |
|---------------------------|-----------|-----|
| Strongly agree            | 63.11%    | 65  |
| Agree                     | 33.98%    | 35  |
| Neither agree or disagree | 1.94%     | 2   |
| Disagree                  | 0.97%     | 1   |
| Strongly disagree         | 0.00%     | 0   |
| otal                      |           | 103 |

#### Q14 The teaching is good at this school.

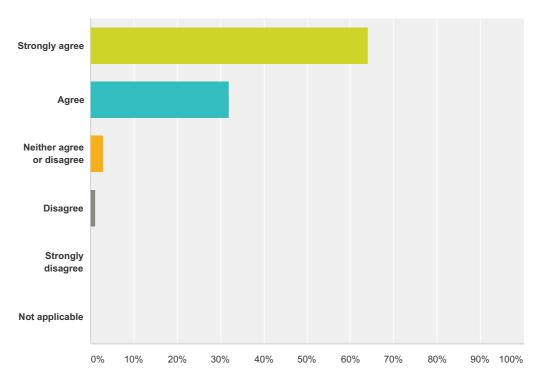




| Answer Choices            | Responses |     |
|---------------------------|-----------|-----|
| Strongly agree            | 62.14%    | 64  |
| Agree                     | 35.92%    | 37  |
| Neither agree or disagree | 0.97%     | 1   |
| Disagree                  | 0.00%     | 0   |
| Strongly disagree         | 0.00%     | 0   |
| Not applicable            | 0.97%     | 1   |
| Total                     |           | 103 |

## Q15 The school is led and managed effectively.

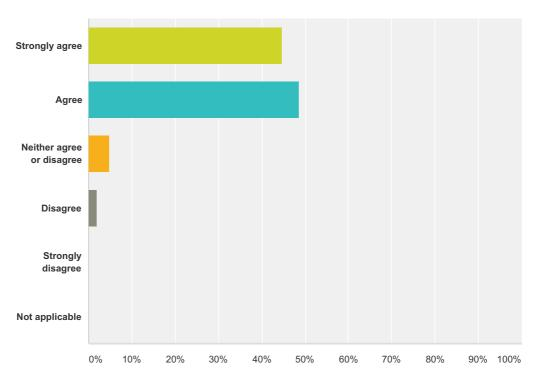




| Answer Choices            | Responses        |
|---------------------------|------------------|
| Strongly agree            | <b>64.08%</b> 66 |
| Agree                     | <b>32.04%</b> 33 |
| Neither agree or disagree | <b>2.91%</b> 3   |
| Disagree                  | 0.97%            |
| Strongly disagree         | 0.00%            |
| Not applicable            | 0.00%            |
| Total                     | 103              |

## Q16 The school informs me about my child's progress.

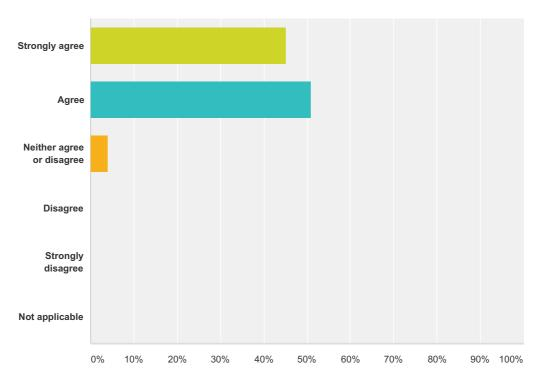




| Answer Choices            | Responses        |
|---------------------------|------------------|
| Strongly agree            | <b>44.66%</b> 46 |
| Agree                     | <b>48.54%</b> 50 |
| Neither agree or disagree | <b>4.85%</b> 5   |
| Disagree                  | 1.94%            |
| Strongly disagree         | 0.00%            |
| Not applicable            | 0.00%            |
| Total                     | 103              |

## Q17 The school helps my child to have a healthy lifestyle.

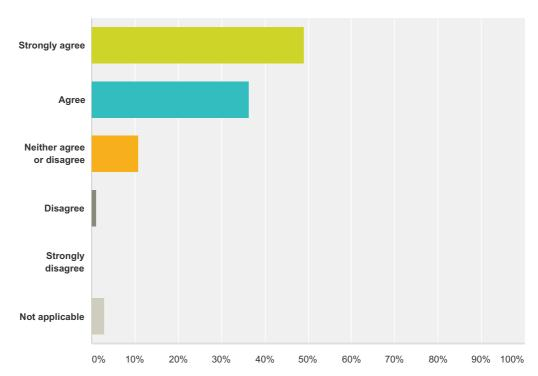




| Answer Choices            | Responses |     |
|---------------------------|-----------|-----|
| Strongly agree            | 45.10%    | 46  |
| Agree                     | 50.98%    | 52  |
| Neither agree or disagree | 3.92%     | 4   |
| Disagree                  | 0.00%     | 0   |
| Strongly disagree         | 0.00%     | 0   |
| Not applicable            | 0.00%     | 0   |
| Total                     |           | 102 |

# Q18 The school makes sure that my child is well-prepared for the future (eg. starting school, changing class, leaving school).

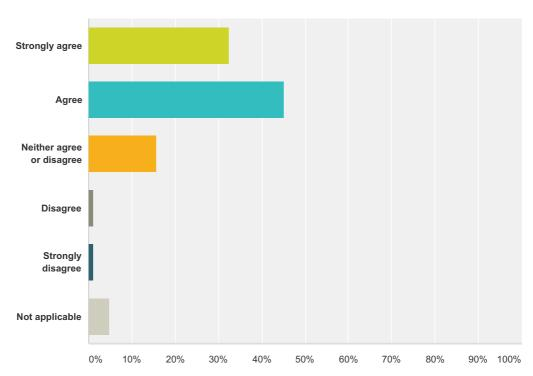




| Answer Choices            | Responses |     |
|---------------------------|-----------|-----|
| Strongly agree            | 49.02%    | 50  |
| Agree                     | 36.27%    | 37  |
| Neither agree or disagree | 10.78%    | 11  |
| Disagree                  | 0.98%     | 1   |
| Strongly disagree         | 0.00%     | 0   |
| Not applicable            | 2.94%     | 3   |
| Total                     |           | 102 |

### Q19 The school takes account of my suggestions and concerns.

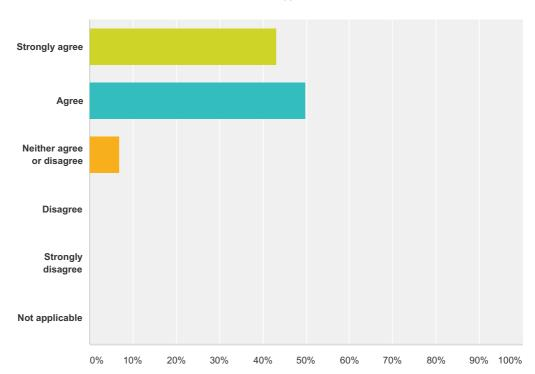




| Answer Choices            | Responses        |
|---------------------------|------------------|
| Strongly agree            | <b>32.35%</b> 33 |
| Agree                     | <b>45.10%</b> 46 |
| Neither agree or disagree | <b>15.69%</b> 16 |
| Disagree                  | 0.98%            |
| Strongly disagree         | 0.98%            |
| Not applicable            | <b>4.90%</b> 5   |
| Total                     | 102              |

### Q20 The school meets my child's particular needs.

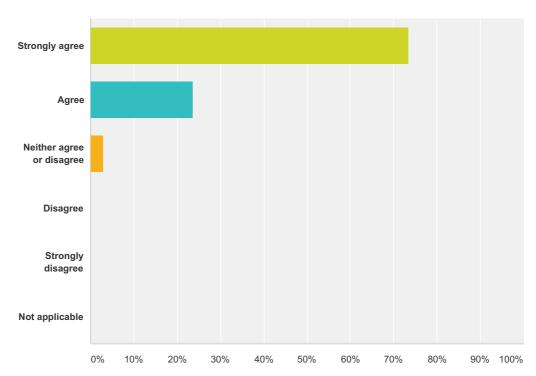




| Answer Choices            | Responses         |
|---------------------------|-------------------|
| Strongly agree            | <b>43.14</b> % 44 |
| Agree                     | <b>50.00%</b> 51  |
| Neither agree or disagree | <b>6.86%</b> 7    |
| Disagree                  | 0.00%             |
| Strongly disagree         | 0.00%             |
| Not applicable            | 0.00%             |
| Total                     | 102               |

### Q21 There are a good range of out-of-school activities.

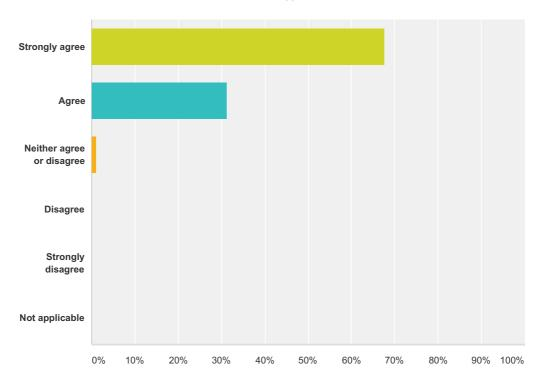




| Answer Choices            | Responses        |
|---------------------------|------------------|
| Strongly agree            | <b>73.53%</b> 75 |
| Agree                     | <b>23.53%</b> 24 |
| Neither agree or disagree | <b>2.94%</b> 3   |
| Disagree                  | 0.00%            |
| Strongly disagree         | 0.00%            |
| Not applicable            | 0.00%            |
| Total                     | 102              |

## Q22 Overall, I am happy with my child's experience at this school.

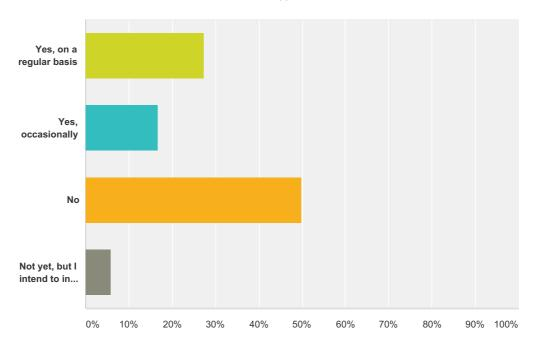




| Answer Choices            | Responses |     |
|---------------------------|-----------|-----|
| Strongly agree            | 67.65%    | 69  |
| Agree                     | 31.37%    | 32  |
| Neither agree or disagree | 0.98%     | 1   |
| Disagree                  | 0.00%     | 0   |
| Strongly disagree         | 0.00%     | 0   |
| Not applicable            | 0.00%     | 0   |
| Total                     |           | 102 |

# Q23 Does your child use BOS Kids HQ (before and after school childcare)?

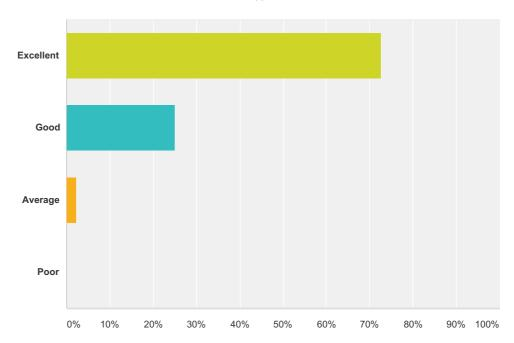
Answered: 102 Skipped: 9



| nswer Choices                          | Responses |     |
|--|-----------|-----|
| Yes, on a regular basis                | 27.45%    | 28  |
| Yes, occasionally                      | 16.67%    | 17  |
| No                                     | 50.00%    | 51  |
| Not yet, but I intend to in the future | 5.88%     | 6   |
| otal                                   |           | 102 |

## Q24 How would you rate the childcare provided by BOS Kids HQ?





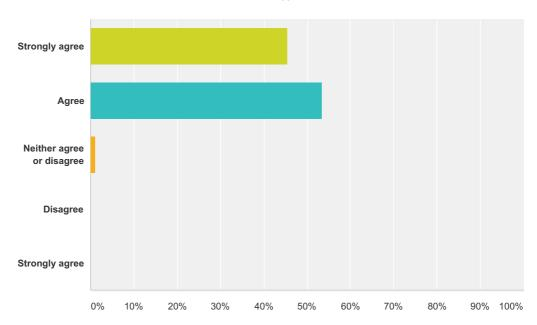
| Answer Choices | Responses |    |
|----------------|-----------|----|
| Excellent      | 72.73%    | 32 |
| Good           | 25.00%    | 11 |
| Average        | 2.27%     | 1  |
| Poor           | 0.00%     | 0  |
| Total          |           | 44 |

## Q25 Do you have any suggestions to improve the service?

Answered: 4 Skipped: 107

# Q26 The communication from the headteacher and admin team to parents/carers is good.

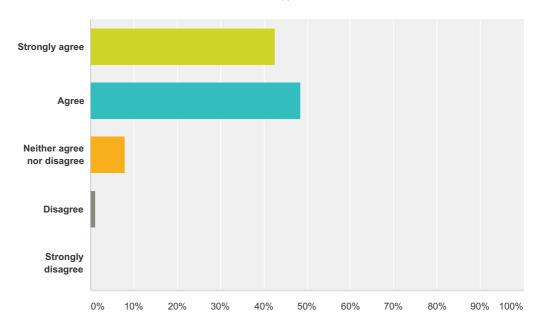
Answered: 101 Skipped: 10



| Answer Choices            | Responses |     |
|---------------------------|-----------|-----|
| Strongly agree            | 45.54%    | 46  |
| Agree                     | 53.47%    | 54  |
| Neither agree or disagree | 0.99%     | 1   |
| Disagree                  | 0.00%     | 0   |
| Strongly agree            | 0.00%     | 0   |
| Total                     |           | 101 |

### Q27 The communication from the class teacher to parents/carers is good.

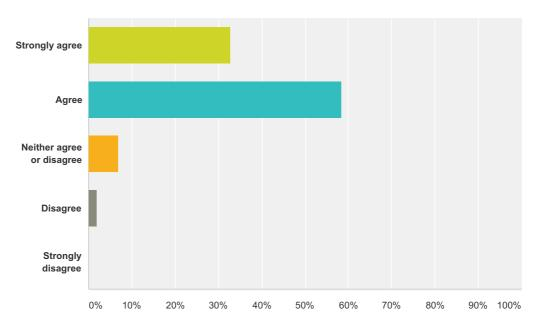




| Answer Choices             | Responses |     |
|----------------------------|-----------|-----|
| Strongly agree             | 42.57%    | 43  |
| Agree                      | 48.51%    | 49  |
| Neither agree nor disagree | 7.92%     | 8   |
| Disagree                   | 0.99%     | 1   |
| Strongly disagree          | 0.00%     | 0   |
| Total                      |           | 101 |

# Q28 I feel fully informed about my child's learning and know how to support them at home.

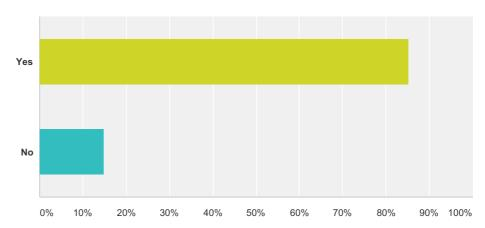




| Answer Choices            | Responses |     |
|---------------------------|-----------|-----|
| Strongly agree            | 32.67%    | 33  |
| Agree                     | 58.42%    | 59  |
| Neither agree or disagree | 6.93%     | 7   |
| Disagree                  | 1.98%     | 2   |
| Strongly disagree         | 0.00%     | 0   |
| Total                     |           | 101 |

## Q29 Are you aware of what your child's targets are?

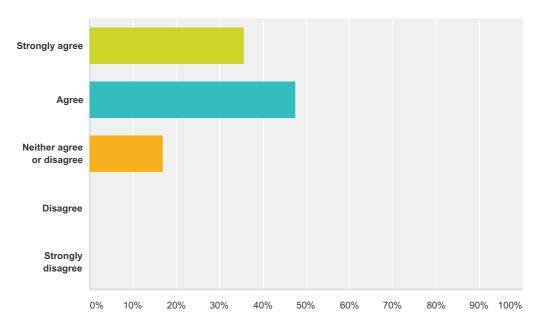




| Answer Choices | Responses |     |
|----------------|-----------|-----|
| Yes            | 85.15%    | 86  |
| No             | 14.85%    | 15  |
| Total          |           | 101 |

### Q30 The school promotes a strong Christian ethos.

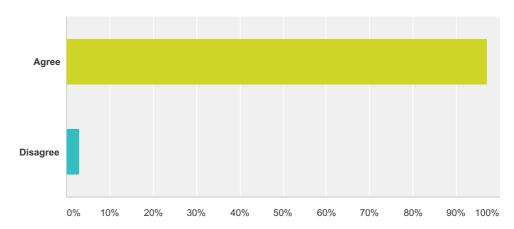




| Answer Choices            | Responses |     |
|---------------------------|-----------|-----|
| Strongly agree            | 35.64%    | 36  |
| Agree                     | 47.52%    | 48  |
| Neither agree or disagree | 16.83%    | 17  |
| Disagree                  | 0.00%     | 0   |
| Strongly disagree         | 0.00%     | 0   |
| Total                     |           | 101 |

### Q31 The school has a sufficient level of Christianity in its ethos and curriculum.





| Answer Choices | Responses |     |
|----------------|-----------|-----|
| Agree          | 97.03%    | 98  |
| Disagree       | 2.97%     | 3   |
| Total          |           | 101 |

## Q32 Do you have any suggestions or further comments to help us improve our school?

Answered: 12 Skipped: 99